Architectural Technical Debt Identification: the Research Landscape

Roberto Verdecchia^{*†}, Ivano Malavolta[†], Patricia Lago[†] *Gran Sasso Science Institute, L'Aquila, Italy - roberto.verdecchia@gssi.it [†]Vrije Universiteit Amsterdam, The Netherlands - {i.malavolta | p.lago}@vu.nl

ABSTRACT

Architectural Technical Debt (ATD) regards sub-optimal design decisions that bring short-term benefits to the cost of long-term gradual deterioration of the quality of the architecture of a software system. The identification of ATD strongly influences the technical and economic sustainability of software systems and is attracting growing interest in the scientific community. During the years several approaches for ATD identification have been conceived, each of them addressing ATD from different perspectives and with heterogeneous characteristics.

In this paper we apply the systematic mapping study methodology for identifying, classifying, and evaluating the state of the art on ATD identification from the following three perspectives: publication trends, characteristics, and potential for industrial adoption. Specifically, starting from a set of 509 potentially relevant studies, we systematically selected 47 primary studies and analyzed them according to a rigorously-defined classification framework.

The analysis of the obtained results supports both researchers and practitioners by providing (i) an assessment of current research trends and gaps in ATD identification, (ii) a solid foundation for understanding existing (and future) research on ATD identification, and (iii) a rigorous evaluation of its potential for industrial adoption.

KEYWORDS

Technical debt, Software architecture, Systematic mapping study

1 INTRODUCTION

Technical debt (TD) is a term first coined in 1992 by Cunningham to indicate immature portions of code that, while potentially working fine, might be unmanageable when they grow in quantity [11]. From its original description, i.e. "not quite right code which we postpone making it right", the TD metaphor has been extended to encompass different types of debt and shortcomings of software development processes [5].

Architectural Technical Debt (ATD) is a specific type of TD with an impact at the software architecture level. Given that software architecture plays a crucial role in the implementation of software

© 2018 Copyright held by the owner/author(s). Publication rights licensed to the Association for Computing Machinery.

ACM ISBN 978-1-4503-5713-5/18/05...\$15.00

https://doi.org/10.1145/3194164.3194176

systems [19], software architecture design can potentially lead to the introduction of TD that has a high impact on many portions of the system. Therefore, it is crucial to keep track of the ATD of software systems during their entire lifecycle. Failing to identify ATD may cause the slow deterioration of the software architecture, potentially leading to obsolete systems or even run-time failures.

In general terms, ATD is referred to sub-optimal decisions taken at the architectural level, which usually result in the conceivement of immature architectural artifacts [9]. Such ill-suited architectural decisions can be of different types, e.g., they can be visible or invisible [18], or can be introduced deliberately or inadvertently [12]. Instances of ATD, referred to as "ATD items" (ATDI) occur when a design or construction choice is taken at architectural level as an expedient in the short term, but set up a technical context that can make future changes more costly or impossible [6]. ATD identification refers to the activity, carried out during or after the architecting process, aimed at detecting ATDIs in software-intensive systems [21]. During the years, various researches have investigated how ATDIs can be identified. The resulting techniques are heterogeneous in nature, considering different types of ATD and distinct strategies to undercover them. While some studies have been conducted to provide an overview of the state of the art on ATD in general [9, 10], none of these focused specifically on ATD identification.

The **goal** of this study is to fill this gap by providing an evidencebased overview of the existing ATD identification research landscape. This study has been carried out by adopting a well-established **methodology** called systematic mapping [15, 29], and we applied it on peer reviewed papers focusing on ATD identification in softwareintensive systems. Through our systematic mapping process, we selected 47 primary studies among 509 potentially relevant studies, fitting at best a set of rigorously-defined inclusion and exclusion criteria. Then, we created a dedicated classification framework composed of 13 different parameters for comparing techniques for ATD identification, and we applied it to all primary studies. We analyzed and discussed the obtained data under three complementary perspectives: publication trends, characteristics, and potential for industrial adoption.

The main **contributions** of this study are the following:

- an objective *map* of the state of the art in ATD identification;
- a rigorously-built *classification framework* for past, present, and future techniques for ATD identification;
- an *evaluation* of publication trends, characteristics, and potential for industrial adoption of existing research on ATD identification;
- a *discussion* of the emerging research trends, patterns, and gaps, and their implications for future research on ATD identification.

Permission to make digital or hard copies of all or part of this work for personal or classroom use is granted without fee provided that copies are not made or distributed for profit or commercial advantage and that copies bear this notice and the full citation on the first page. Copyrights for components of this work owned by others than the author(s) must be honored. Abstracting with credit is permitted. To copy otherwise, or republish, to post on servers or to redistribute to lists, requires prior specific permission and/or a fee. Request permissions from permissions@acm.org. TechDebt '18, May 27–28, 2018, Gothenburg, Sweden

The **audience** of this study is composed of both (i) *researchers* willing to contribute to the area of ATD identification (ii) *practitioners* willing to understand existing research on ATD identification and adopt the most appropriate solutions for their technical, business, and organizational needs.

The remainder of this paper is organized as follows. Section 2 discusses related work and compares it to this study. Section 3 presents the design of this study from a methodological perspective, whereas Sections 4, 5, and 6 discuss obtained results. Finally, Section 7 describes threats to validity and Section 8 closes the paper.

2 RELATED WORK

A number of secondary studies focusing on TD exist to date. In Table 1 we give a schematic overview of those studies and in the following we discuss each of them.

Secondary study title	Year	Focus	#Studies	Time frame
Tom et al. [26]	2013	TD	35	N/A
Li et al. [20]	2015	TD	94	1992-2013
Alves et al. [2]	2015	TD	100	2006-2014
Ampatzoglou et al. [4]	2015	TD (financial)	69	2009-2013
Besker et al. [9]	2016	ATD	26	2012-2015
Besker et al. [10]	2017	ATD	42	2011-2016
This study	2018	ATD identification	47	2009-2017

Table 1: Secondary studies on TD

Most of the secondary studies on TD consider it only from a general perspective (i.e., they are not specific to architectural TD). For example, Li et al. [20] consider a set of 94 primary studies, with the goal to provide a comprehensive understanding of the notion of TD and the related research activities. This was achieved by thematically classifying the primary studies into 10 coarse-grained TD types, among which ATD results to be the second most studied subject (together with test TD and design TD), appearing in 25 different researches.

In a similar research carried out by Alves et al. [2], the TD literature was inspected to characterize the types of TD, their indicators, management strategies, maturity level, and possible visualization techniques. The authors analyzed 100 studies published between 2010 to 2014, which resulted in the conception of a preliminary taxonomy of TD types and an overview of the current research trends of TD. While, as reported also in the research by Li et al. [20], ATD resulted to be the second most frequent TD type, no in-depth analysis was reported for such topic.

In an earlier research, Tom et al. [26] present a literature review considering 35 primary studies. The focus in this case is to identify the nature of TD and its impact on software development activities. From the results, the authors derived a theoretical framework illustrating the dimensions of TD, attributes, precedents and outcomes. As compared to the previously-mentioned literature studies, the focus of this research is to gain understanding of the current research activities related to TD; accordingly, it does not concentrate on any specific aspect of TD.

In their systematic literature review, Ampatzoglou et al. [4] considered a more detailed overview of a specific TD topic, namely the economic implications of TD. In their work, the authors analyzed 69 primary studies to understand how financial aspects are defined in the TD context and how these are related to various aspects of software engineering. Their results show that financial approaches for TD management lack consistency in their applications, as the same approach is utilized differently in different studies. In [4], ATD is considered exclusively from a financial point of view.

The secondary study of Besker et al. [9] is the closest to ours by focusing exclusively on ATD-related literature. The authors inspect 26 primary studies to conceive a descriptive model aimed to provide a comprehensive interpretation of the ATD phenomenon. Their model identifies the main characteristics of ATD in four clusters: *ATD Identification*, ATD Checklist, ATD Impediments, and ATD Management. Each cluster is further decomposed into Focus areas (e.g. Relevance, Challenges, Methods/Tools), which are characterized by different aspects (e.g. Methods/tools is composed of Measuring, Tracking and Evaluating). This study was extended in a later publication [10] presenting a more comprehensive investigation of the literature and an in-depth analysis of the results. Our study differs from theirs by zooming into a specific challenge they identify, namely *ATD identification*.

In conclusion, by inspecting the TD secondary studies, we can observe that none of the studies aims directly at the characterization of existing approaches for ATD identification. We therefore conducted this research, focusing exclusively on the research landscape of ATD identification, in order to fill this gap and complement the existing literature.

3 STUDY DESIGN

In this section we report the study design that was strictly followed while planning and conducting research reported in this paper. The study design was concieved by following a set of well-established guidelines for software engineering literature studies [29].

3.1 Research Goal

The research was designed with the goal of characterizing comprehensively the current state of the art of ATD identification research. More specifically, by following the Goal-Question-Metric approach [8], our goal can be formalized as follows:

Purpose	Identify, classify, and evaluate
Issue	publication trends, characteristics, and potential for
	industrial adoption
Object	of existing techniques for ATD identification
Viewpoint	from the researcher's and practitioner's point of
-	view.

3.2 **Research Questions**

From our research goal, we can derive the following three research questions underlying our study:

RQ1: What are the **publication trends** about techniques for ATD identification? By answering this research question we aim to assess the ongoing trends of scientific interest on ATD identification techniques in terms of publication frequency, most prominent venues where academics are publishing their results on the topic and most recurrent venue types.

RQ2: What are the **characteristics** of existing techniques for *ATD identification*? By answering this research question we aim at providing (i) a solid framework for examining and classifying existing (and future) research on ADT identification techniques, and (ii) an understanding of current research trends and gaps in the state of the art of such techniques.

RQ3: What is the **potential for industrial adoption** of existing techniques for ATD identification? By answering this research question we aim at assessing to what extent the current ATD identification research results are ready to be transferred and adopted in an industrial context.

3.3 Search and selection

The search and selection process was designed as a multi-stage process, as depicted in Figure 1. This enabled us to rigorously control on the number and characteristics of the studies considered during the various stages. A description of each process followed is provided in the reminder of this section.

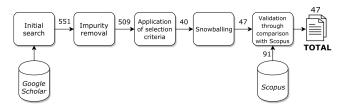


Figure 1: Overview of the search and selection process

3.3.1 Initial search. To identify the initial set of studies we performed an automatic search query on one of the largest and most complete scientific database and indexing system, namely *Google Scholar*. We selected such digital library for the following reasons: (i) it resulted to provide the highest number of potentially relevant studies compared to other four relevant libraries (Scopus, ACM Digital Library, IEEE Explore, and Web of Science), (ii) as reported in the set of guidelines by Wholin et al. [28], the adoption of such indexer results to constitute a sound choice to identify the initial set of literature for snowballing processes, (iii) the query results could be automatically extracted from the indexer. The research query utilized was conceived to encompass as much relevant studies as possible and is as follows:

Listing 1: Search query

- 1 TITLE: (architecture OR architectural OR architect OR
- 2 architecting OR TD OR "technical debt" OR ATD)
- 3 AND (architecture OR architectural OR architect
- 4 OR architecting) AND ("technical debt")

The query selects studies containing either a keyword referring to "architecture" or "technical debt" and related acronyms in their title (Listing 1, lines 1-2). Additionally, the full-text of the studies must contain both on of the keywords referring to "architecture" and the phrase "technical debt" (Listing 1, lines 3-4). The exclusive presence of related acronyms, i.e. "TD" and "ATD" in the full-text is not considered as a valid hit. The considered timeframe end was delimited by when the query was first executed (November 2017), in order to avoid potential discrepancies of results due to different query execution times. The start date was not set, in order to a void the introduction of a potential bias, even if it could have been set to when the term "technical debt" was first referenced [11].

3.3.2 *Impurity removal.* From the initial execution of the search query, a number of elements resulted not to be research papers (e.g. patents, standards etc.). Such occurrences were manually removed from the initial set of potentially relevant studies.

3.3.3 Application of selection criteria. Subsequent to the impurity removal process, we filtered all the remaining research papers according to a set of rigorously defined selection criteria. A research paper was included in the set of primary studies exclusively if it satisfied *all* of our inclusion criteria and none of the exclusion ones. Several exclusion rounds were adoptive by utilizing an adaptive reading depth [22], in order to thoroughly examining the literature in a time-efficient and objective manner. The inclusion and exclusion criteria utilized were:

- I1- Studies focusing on TD identification in software-intensive systems. This inclusion criterion is utilized to select exclusively studies considering TD.
- I2- Studies focusing on the architecture of software-intensive systems. This inclusion criterion is utilized to filter out studies considering other levels of abstraction, such as specific code implementation details.
- I3- Studies presenting or using a technique aimed to the identification of ATD in software-intensive systems. With this inclusion criteria, we ensure that only papers discussing the identification of ATD are included.
- E1- Secondary or tertiary studies (e.g., systematic literature reviews, surveys, etc.). This exclusion criterion is adopted in order to exclude studies which do not report the desired level of detail of ATD identification techniques.
- E2- Studies in the form of editorials and tutorial, short papers, and poster, as they are deemed to not provide the required level of detail and information.
- E3- Studies that have not been published in English language, as their analysis would result to be too time consuming.
- E4- Studies that have not been peer reviewed, in order to ensure the high quality of the studies considered.
- E5- Duplicate papers or extensions of already included papers, in order to avoid possible threats to conclusion validity.
- E6- Papers that are not available, as we cannot inspect them.

3.3.4 Snowballing. In order to mitigate potential biases w.r.t. the construct validity of this study, the automatic search was complemented by a snowballing process [13]. Specifically, a closed recursive backward and forward snowballing activity was conducted [28]. During this process, researches either citing and cited by the ones selected in the previous stages were examined, in order to enlarge the set of potentially relevant studies.

3.3.5 Validation through Scoups. In order to further mitigate the potential threats to validity resulting from the selection of a specific digital library, we conducted an supplementary search query execution on Scopus. We chose this additional database as it is defined as the largest abstract and citation database of peerreviewed literature [1]. From the query execution, most of the paper indexed resulted to be either primary studies or papers excluded in the previous selection stages. Only 3 new papers were identified. After the application of the selection criteria, all were discarded.

3.4 Data Extraction

The purpose of this process was to (i) create a classification framework for the primary studies and (ii) extract the data from each primary study. The classification framework consists of three parts, each addressing one of the research questions (see Section 3.2).

3.4.1 Publication Trends (RQ1). In order to assess the trends of ATD identification research, three attributes were considered, namely publication year, publication type and publication venue.

3.4.2 Research Focus (RQ2). To characterize the focus of the primary studies a systematic keywording process [23] was adopted to define some of the parameters of our comparison framework. This process is constituted of two distinct steps: (i) collection of keyword and concepts, i.e. the identification of keywords and concepts by inspecting the full-text of all primary studies, and the subsequent combination of these to clearly identify the context, nature, and contribution of the research (ii) keyword clustering, i.e. the clustering the identified keywords and concepts into categories, in order to build up a classification framework. The output of this stage will be the classification framework containing all the identified parameters (each of them having a specific type and possible values), representing a specific aspect of ATD identification. The parameters considered in order to answer RQ2 were: architectural level (keyworded), ATDI definition (keyworded), analysis type (keyworded), analysis input source (keyworded), temporal dimension, ATD resolution, and tool support. For a definition of each attribute we refer to Section 5.

3.4.3 Potential for industrial adoption (RQ3). To assess the potential for industrial adoption, four distinct facets were considered, namely: tool availability, industry involvement, rigor and industrial relevance. The data of the last two attributes were collected by adopting an *ad-hoc* data extraction process [14].

3.5 Data Synthesis

Through a data synthesis process we aggregated and summarized the data extracted from the primary studies [16, §6.5] in order to understand, analyze, and classify the landscape of ATD research. In particular, we adopted content analysis (to categorize and code the primary studies in broad thematic categories) in combination with narrative synthesis (used to describe details and interpret the findings resulting from the content analysis).

3.6 Study Replicability

In order to provide the ability to fully replicate the research, a replication package of the study is publicly available¹. The package includes (i) the protocol describing comprehensively the study design details (omitted in the paper due to space limitations), (ii) a detailed description of all the parameters composing the classification framework, (iii) the raw data extracted in each phase (iv) the scripts utilized for the data processing, and (v) the list of primary studies.

4 RESULTS - PUBLICATION TRENDS (RQ1)

In the reminder of this section we report the results of the analysis of publication year, type, and venue of each primary study.

4.1 Publication year

Figure 2 shows the number of primary studies appearing each year, clustered by venue type. Primary studies span from 2009 to 2017, i.e., the year in which the search query was executed. While the term TD was first coined in 1992, we can observe that several years passed before the TD metaphor was explicitly considered in software architectureInterestingly, the paper published in 2009 (P41) does not explicitly refer to "ATD" but considers "architectural bad smells" instead.

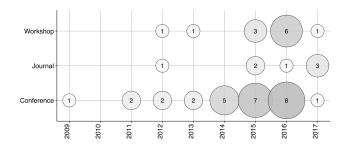


Figure 2: Primary studies publication year and venue type

In general, a growing trend can be identified through the years, demonstrating the recent interest of researchers and practitioners in the subject. As an outlier, a drop of number of primary studies can be noticed for the year 2017. Such occurrence should be attributed to the fact that the search query used to select the primary studies was executed before the end of 2017, leading to partial results for this year.The reported publication trend is confirmed also in the recently published study by Besker et al. [10], focusing on the main ATD characteristics and relations among them.

4.2 **Publication types**

From the distribution depicted in Figure 2 we observe that the majority of primary studies is published in conferences (28/47), followed by a non-negligible number of workshops (12/47). Only a modest number of studies (7/47) is published in journals. We can conjecture that such trend is due to the relatively recent interest in ATD identification by the software engineering research community. We can expect a growth in the number of more scientifically-rewarding publication types (like journals) in the future. This conjecture is partially confirmed by the 3 journal publications only in 2017.

4.3 Publication Venues

Table 2 reports on the number of studies appearing in the most recurrent venues. There we can observe that ICSE is the most frequent venue (9/47) followed by MTD (6/47) and ICSA/WICSA² (6/47). The presence of MTD as second most recurrent venue highlights the importance that such workshop has in the TD research area. In general, due to the nature of the most recurrent venues, we can conjecture that the primary studies are characterized by being of high quality and have potentially high interest and resonance in the scientific community.

¹http://www.s2group.cs.vu.nl/techdebt-2018-replication-package

²From 2017, WICSA has been renamed as ICSA.

Table 2: Publication venues

Venue acronym	#Studies	Studies
International Conference on Software Engi-	9	P1, P6, P10, P15, P20, P25, P32,
neering (ICSE)		P42, P45
Managing Technical Debt workshop (MTD)	6	P2, P21, P24, P30, P35, P40
International Conference Software Architec-	6	P7, P9, P11, P19, P22, P36
ture (ICSA) / Working IEEE-IFIP Conference		
on Software Architecture (WICSA)		
European Conference on Software Mainte-	3	P41, P46, P47
nance and Reengineering (CSMR)		
Information and Software Technology (IST)	2	P4, P23
International Conference on the Quality of	2	P5, P31
Software Architectures (QoSA)		
International Conference on Agile Software	2	P8, P28
Development (XP)		
Other	18	P43, P39, P27, P18, P38, P14,
		P17, P12, P29, P33, P34, P37, P3,
		P44, P16, P13, P26

Table 2 shows that a relatively high number of primary studies (18/47) have been published in different venues, spanning different research areas like software maintenance and evolution (P14), software architecture erosion and architectural consistency (P3), and dependency and structure modeling (P27). This might indicate that the TD research community is still undergoing a consolidation phase.

Main findings (RQ1). ATD identification is attracting a growing scientific interest in the last years. The research landscape is quite fragmented, with ICSE, MTD, and ICSA as most targeted venues. So far, researchers mostly targeted conferences and workshops, but it is expected that journal publications will raise in the coming years.

5 RESULTS - RESEARCH FOCUS (RQ2)

Here we report the characteristics of ATD identification techniques as they emerged from our keywording process (see Section 3.4).

5.1 Level of abstraction

We uncovered four distinct and incremental levels of abstraction during our keywording process, namely: *Source Code Classes, Source Code Files, Source Code Packages*, and *Components and Connectors*.

As shown in Table 3, *source code packages*, defined as related files implementing the same functionality, are the most recurrent building blocks of the considered architectures (13/47). *Components and Connectors* are adopted by a similar number of studies (12/47), while *Source Code Classes* and *Source Code Files* are used in a lower number of studies.

Architecture keywording	#Studies	Studies
Source Code Packages	13	P3, P4, P5, P7, P9, P14, P27, P28, P30, P38, P39,
		P40, P47
Components and Connectors	12	P10, P11, P18, P21, P22, P23, P24, P34, P36,
-		P41, P46, P47
Source Code Classes	9	P9, P24, P26, P28, P30, P31, P44, P45, P47
Source Code Files	8	P1, P15, P19, P20, P25, P32, P33, P42
Not specified	11	P2, P6, P8, P12, P13, P16, P17, P29, P35, P37,
		P43

Table 3: Architecture level

A considerable number of primary studies (11/47) does not report explicitly the considered abstraction level. Those primary studies commonly rely on human knowledge (P6, P8, P12, P13, P29), self-admitted ATDI (P2, P16), and tools in which the architecture definition is implicit (P17, P35, P37, P43).

The obtained results suggest that as of today there is no common agreement in the literature about which level of abstraction should be considered when dealing with ATD identification. We can conjecture that this phenomenon may be a consequence of the fact that (i) a unique and well-accepted definition of software architecture is also missing in the state of the art and (ii) the level of abstraction in the proposed techniques is strongly influenced by the types of ATD sources, such as system source code, its architecture documentation, etc. (see Section 5.4 for the details on ATD sources).

5.2 ATDI Definition

The keywording process resulted in four recurrent categories of ATDI (see Table 4): *Dependency Violations* among architectural components (27/47), *Non-modularity* (26/47), *Compliance Violations* (18/47) and *Change Proneness* (9/47). *Dependency Violations* describe architectural violations resulting from unfit dependencies among architectural components. Such type of ATDI is usually caused by unsound architectural design choices, incorrect implementation, or architectural deterioration. *Non-modularity* refers to the sub-optimal modularization of architectural components. Lack of modularity often causes small changes to propagate to other portions of a system, lowering the maintainability and evolvability of software systems. *Compliance violations* refer to the deviation w.r.t. a certain architectural pattern (e.g. model-view-controller) affecting the quality of the system. *Change Proneness*, instead, refers to architectural components that are modified with high frequency.

Table 4: ATDI definition

ATDI keywording	#Studies	Studies
Dependency Violations	27	P1, P2, P7, P8, P9, P10, P11, P12, P14, P16, P17,
		P19, P20, P21, P22, P23, P27, P28, P30, P32,
		P34, P35, P38, P40, P41, P45, P46
Non-Modularity	26	P1, P2, P4, P5, P8, P9, P10, P11, P12, P14, P15,
		P16, P17, P18, P19, P20, P28, P29, P30, P32,
		P34, P35, P41, P42, P45, P46
Compliance Violations	18	P3, P4, P6, P7, P11, P12, P13, P21, P23, P24,
		P26, P31, P36, P37, P39, P43, P45, P47
Change Proneness	9	P1, P9, P14, P19, P20, P29, P32, P33, P45
Custom	18	P5, P8, P11, P16, P18, P19, P20, P22, P25, P28,
		P29, P30, P35, P37, P39, P41, P42, P44

In 25 primary studies more than one type of ATDI is used. In most of the cases this is due to the definition of more than one ATDI in the paper. For example, in P19 five different ATDIs related to *change proneness, dependency violations*, and *non-modularity* of source code files are defined. Additionally, a considerable number of papers (18/47) is based on a custom definition of ATDI that could not be mapped onto any specific category. Such occurrences focus on an ad-hoc definitions of ATD, e.g. lack of reusability (e.g., P9) or non-uniformity of package name patterns (e.g., P39).

From the high heterogeneity of the gathered data we can conclude that there is no common agreement on what defines an ATDI. We can hence conclude that, while different types of ATDI are required in order to comprehensively model ATD, the literature is still lacking in a comprehensive taxonomy for a sound classification of ATDIs.

5.3 Analysis Type

In Table 5 the most recurrent analysis types are reported. From the extracted data we can observe that a large number of analysis types are performed in the literature.

Table 5: Analysis type

Analysis keywording	#Studies	Studies
Architectural Antipatterns	25	P3, P4, P5, P7, P9, P10, P14, P15, P17, P19, P20,
and smells		P24, P25, P26, P27, P28, P30, P32, P35, P37,
		P38, P41, P42, P46, P47
Modularity Analysis	19	P4, P5, P9, P10, P15, P17, P19, P20, P24, P28,
		P32, P33, P34, P35, P37, P41, P42, P45, P46
Evolution Analysis	16	P1, P4, P5, P6, P10, P15, P19, P20, P25, P26,
-		P31, P32, P34, P38, P42, P45
Dependency Analysis	15	P14, P15, P22, P24, P27, P28, P30, P32, P33,
		P34, P35, P37, P40, P42, P43, P46
Cost Analysis	14	P4, P6, P8, P10, P17, P20, P21, P22, P27, P29,
-		P30, P33, P34, P38
Human knowledge based	10	P6, P8, P11, P12, P13, P18, P21, P23, P29, P36
Compliance Checking	6	P3, P7, P31, P39, P43, P47
Change Impact Analysis	6	P9, P10, P11, P18, P21, P22
OO Relation Analysis	6	P1, P25, P26, P31, P44, P47
Visualization	5	P10, P21, P27, P40, P43
Manual Classification	4	P16, P39, P40, P41
Self Admitted	2	P2, P16

The majority of the ATD identification techniques are based on the identification of *architectural antipatterns and smells* among architectural components. Examples of identified architectural antipatterns include cyclic dependencies between architectural components and unstable Interfaces. In particular, such techniques usually entail (i) the identification of architectural components (usually achieved by clustering source code artifacts) and, (ii) the assessment of properties of/among the components, usually carried out through *modularity analyses* (19/47), *dependency analyses* (15/47), or a combination of the two³.

Modularity analysis consists in assessing if system functionalities are separated into independent, self-contained modules [7]. Modularity resulted the second most recurrent type of analysis (19/47). Such approaches commonly entail the identification of architectural components and functional requirements of a software system, the evaluation of the modularization of components, and the eventual cost analysis of the rework cost required to carry out a refactoring process.

Dependency analysis is based on the evaluation of dependencies between architectural components in order to identify irregularities (e.g., circular dependencies). The use of Design Structure Matrices (DSM) for dependency analysis results to be quite widespread for ATDI identification (P1, P10, P15, P19, P20, P22, P27, P32, P42, P45).

In order to discover and understand ATD related phenomena, many studies rely on analyses of the *evolution* of software systems through time (16/47). Such approaches take as input historical data such as architectural documentation and version history. We observe that our primary studies adopt a heterogeneous set of approaches to identify ATD. For example, in P1 a technique based on locating co-changing files in order to identify "architectural roots" of systems is presented, while in P5 relates modularity metrics to the average number of modified components per commit. From the variety of approaches utilizing evolution analysis we can evince the high potential that historical data has for ATD identification.

A relatively high number of studies considers the financial aspect of managing ATD through *cost analyses* (14/47). Such studies range from risk analyses (e.g., P34) to methods aiding decisions on *if* and *when* ATD should be refactored (e.g., P6). The presence of numerous studies focusing on cost implications of ATD is a meaningful indicator. In fact this demonstrates how the ATD problem is rooted in practice and furthermore shows that the importance of effectively understanding ATD issues and planning future maintenance activities is not neglected in current research activities.

Human knowledge based analyses are frequently adopted in the primary studies (10/47). Such types of analyses are conceived to identify ATDIs in systems by extracting human knowledge through structured- or unstructured processes such as surveys, interviews, and questionnaires. We can conjecture that the reason of the high adoption of human knowledge based analyses is twofold: (i) some types of ATDIs need insights that are not documented (e.g., rationale behind a design decision, P11), and (ii) human knowledge provides validation to complement (semi-)automated ATD identification analyses (e.g., gathering feedback by presenting to stake-holders a visualization of the automatically identified ATDIs, P21).

Analyses based on *compliance checking* assess the discrepancy between intended and implemented architecture, and the deterioration of the architecture in time [17]. In most of the cases such approaches are tool supported (P3, P7, P43, P47). One of the studies (P3) relies on an uncommon technique to discover architectural compliance in software systems, namely a genetic algorithm.

Change impact analysis is about the evaluation of different design alternatives and/or the calculation of the effort required to resolve or avoid ATD in the future [21]. In many cases this typology of studies involves also cost analyses (P10, P21, P22). Approaches considering different alternative results are not common in our dataset (P9, P10, P11, P18, P21, P22). We can conjecture that this is due to the fact that only few papers consider ATD resolution, as reported in Section 5.6.

Few studies report analyses based on the *object-oriented (OO)* paradigm. In most of the cases such approaches adopt consolidated software metrics and transfer the gathered results to the architectural level. For example, in P26 architecturally relevant classes are identified through code smells and the change history of the classes, while in P44 architecture quality is assessed by analyzing code smells among related OO classes. In general, the presence of such studies indicates that a portion of ATD analyses is rooted in code analysis, highlighting the thin line that separates software architecture and the source code of the system in this research area.

Only few studies focus on ATD *visualization* techniques. This observation is confirmed by Alves et al. [3] in their secondary study on TD. This result shows that this research area is only marginally considered by current research activities and requires to be further explored, especially considering its potential efficacy in the communication of ATD issues.

A minority of analyses involve a *manual classification* processes. For example P40 presents a visualization approach to highlight ATD-prone dependencies, based on which architects can manually select the most significant to be considered for refactoring. We can conjecture that the low presence of such type of analysis is due to the high effort required to carry out manual processes and their relative low scalability, which makes difficult their application to large software systems.

Only two studies focusing on *self-admitted ATD* were found in the primary studies. Such studies rely on code and commit comments where developers "self-admittedly" identify ATDIs. Such technique is commonly used to identify code related TD [24]. The

³We are aware that modularity and dependency analyses can be considered as particular types of architectural antipattern. Given their high frequency in the primary studies, we considered them as a separate categories.

low number of studies focusing on self-admitted ATD might indicate that it is still emerging and under-explored, or simply that architectural aspects of software systems are not frequently discussed in repositories (e.g. in commit messages, issue trackers).

5.4 Analysis Input

Our analysis identified five categories of ATD analysis inputs, namely: *Source Code, Evolutionary Data, Architectural Documentation, Survey* and *Issue Tracker*. As shown in Table 6, *Source Code* is the most recurrent analysis input (32/47). From this result we can observe that the majority of ATD identification techniques relies to a certain extent on the inspection of code-related properties. A smaller number of studies requires *Evolutionary Data* (16/47), such as commit history or measurements taken over time. Interestingly, two papers that utilize evolutionary data do not require source code as additional source, but rely on data extracted from human knowl-edge (P6), or use pre-existing architectural documentation (P10).

Table 6: Analysis input source

Input source	#Studies	Studies
Source Code	32	P1, P2, P3, P4, P5, P7, P9, P14, P15, P16, P17,
		P19, P20, P24, P25, P26, P28, P30, P32, P33,
		P34, P35, P37, P38, P39, P40, P41, P42, P43,
		P44, P45, P46, P47
Evolutionary Data	16	P1, P4, P5, P6, P10, P15, P16, P19, P20, P25,
		P26, P32, P34, P38, P42, P45
Architectural Documentation	11	P7, P10, P11, P13, P18, P22, P23, P24, P27, P31,
		P36
Human knowledge	10	P6, P8, P11, P12, P13, P18, P21, P23, P29, P36
Issue Tracker	7	P1, P15, P19, P20, P25, P32, P42

A lower number of studies takes *Architectural Documentation* as input (11/47). We conjecture that this is due to the difficultly to get access to industrial documentation, which is most often out of date, when available [25]. In line with the results reported in Section 5.3, 10 studies report approaches that require human knowledge as input source. Finally, a minority of studies takes *Issue Trackers* as additional input to source code (7/47). This latter typology of studies associate ATD to bug-related issues in source code. For example, in P20 the number of architectural flaws in a file is correlated to number of bugs in it, its change frequency, and the total amount of effort spent on it.

5.5 Temporal Dimension

Table 7 provides an overview of the papers taking into account the temporal dimension. In order to identify ATD, almost half of the papers considers the evolution of software systems through time (22/47). Here we can observe a discrepancy between the studies considering software evolution and the ones adopting *Evolutionary Data* as input (see Table 6). This difference is due to the studies relying on human knowledge extraction. In fact, those studies rely on human knowledge instead of evolutionary software artifacts in order to reason about the evolution of software systems.

Surprisingly, from the gathered data we can observe that the majority of the studies does not consider the temporal dimension. Nevertheless we have to remark that this aspect is analysis-specific, and hence not required *per se* in order to identify ATD in a system. For example, P2 considers self-admitted TD in source comments of

Table 7: Temporal dimension

Temporal dimension	#Studies	Studies
Not considered	25	P2, P3, P7, P8, P9, P11, P14, P16, P17, P21, P22,
Considered	22	P24, P28, P30, P31, P33, P35, P37, P39, P40, P41, P43, P44, P46, P47 P1, P4, P5, P6, P10, P12, P13, P15, P18, P19, P20, P23, P25, P26, P27, P29, P32, P34, P36, P38, P42, P45

a single software release, and hence can pinpoint ATDI in source code without inspecting the entire version history of a system.

5.6 ATD Resolution

ATD resolution refers to refactoring strategies aimed to partially or completely remove identified ATDIs. Table 8 gives an overview of which studies consider ATD resolution. From the results we can observe that only a limited number of studies reports ATD resolution strategies (15/47). This could be a symptom of the relative young age of the ATD research field, where most of the research effort is still devoted to processes aimed at understanding the ATD phenomenon, rather than at resolving the identified ATD.

Table 8: ATD resolution

ATD resolution	#Studies	Studies
Not considered	32	P42, P22, P41, P48, P24, P47, P2, P21, P31, P44,
		P45, P3, P14, P16, P30, P36, P38, P8, P40, P46,
		P27, P17, P5, P18, P43, P19, P35, P15, P20, P26,
		P33, P29
Considered	15	P11, P7, P28, P34, P9, P25, P10, P13, P1, P23,
		P37, P39, P6, P12, P4

5.7 Tool Support

Finally, from the studies we extracted which tool were utilized in order to carry out the ATDI identification processes. This attribute is meaningful both for (i) researchers who want to conceive new toolbased ATD identification techniques and (ii) practitioners needing tools to get further insights in their projects. A comprehensive list of the most recurrent tools is reported in Table 9.

Table 9: Tool supported

Tool supported	#Studies	Studies
Titan	6	P1, P15, P19, P20, P33, P43
Structure101	4	P7, P28, P36, P47
SonarGraph	4	P7, P36, P38, P48
Understand	3	P25, P32, P48
inFusion	3	P28, P36, P38
SonarQube	3	P28, P36, P38
Arcan	2	P9, P14
CAST	2	P17, P36
ARAMIS	1	P44
CLIO	1	P46
Call Graph Extractor	1	P34
HUSACCT	1	P3
Hotspot Detector	1	P19
Lattix	1	P10
ModularityCalculator	1	P5
CommitAnalyer	1	P5
Ref-Finder	1	P26
Organic	1	P26
JSpIRIT	1	P26
SA4J	1	P28
iPlasma	1	P39

Titan results to be the most used tool in our primary studies. Conceived by Xiao et al. [30], Titan introduces a new architecture model referred to as "design rule space", intended to capture both the architecture and the evolutionary structure of systems in order to identify architectural issues. The second most used tools are Structure101⁴ and SonarGraph⁵. These two commercial tools are static analyzers implementing functionalities to support software architects through dependency and modularity analysis at various levels of abstraction.

In total, a considerable number of primary studies (24/47) presents ATD identification approaches that require tool support. Nevertheless, this result has to be evaluated with caution. In fact, as further detailed in Section 6.1, only a subset of ATD identification techniques feature a publicly-available tool.

Main findings (RQ2). ATD identification is strongly rooted into TD techniques working at the source code level (this is evident when considering the abstraction level, input, and ATDI definitions of the proposed techniques).

Different interpretations of software architecture and AT-DIs are proliferating in the state-of-the-art.

The literature proposes a large and heterogenous set of analysis types, ranging from the identification of architectural antipatterns, to dependency analysis, change impact analysis, and even manual classification of software artifacts.

ATD resolution is considered in less than one-third of the primary studies, indicating a promising research direction for the future. Similarly, the temporal dimension of ATD identification has been considered only in less than half of the primary studies.

A large number of tools for ATD identification are being proposed and used, but only a small portion of them is publicly available.

6 RESULTS - POTENTIAL FOR INDUSTRIAL ADOPTION (RQ3)

In this section we report on the results regarding the potential of the studies for industrial adoption.

6.1 Tool Availability

The availability of a tool that implements a proposed ATD identification approach is required in order to enable the efficient adoption of such approach in industry.

Table 10: Tool availability

Tool availability	#Studies	Studies
Not available	35	P1, P2, P4, P6, P8, P10, P11, P12, P13, P15, P16,
		P17, P18, P19, P20, P21, P22, P23, P24, P25,
		P27, P29, P30, P31, P32, P33, P34, P36, P39,
		P40, P41, P42, P43, P44, P47
Available	12	P3, P5, P7, P9, P14, P26, P28, P35, P37, P38,
		P45, P46

As shown in Table 10, only a small number of studies is implemented in an available tool. In particular, most of such studies makes use of a novel tool created *ad-hoc* for the ATD identification described in the paper or integrates tools that were already developed by the authors. For example, in P5 two publicly available tools developed by

⁴http://structure101.com

the authors are utilized: one to calculate modularity metrics (ModularityCalculator) and the other to calculate the average number of modified components per commit (CommitAnalyzer).

From these results we evince that, while some approaches are available in the form of a tool, this is not true for most of the studies (35/47). This might indicate that (i) numerous researches provide theoretical results and proof of concepts, and/or (ii) more effort is needed to ease the application of ATD identification approaches.

6.2 Industry Involvement

In order to assess the involvement of industry in the research related to ATD identification, we categorize the primary studies into three partially overlapping categories, namely: *academic*, *industrial* and *mixed*. A study is classified as *academic* if all authors are affiliated to universities or research institutes, *industrial* if all the authors are affiliated to industrial companies and, *mixed* if co-authors are from both academia and industry. The distribution of the primary studies according to this classification is reported in Figure 3.

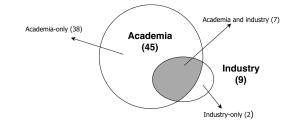


Figure 3: Distribution of industry involvement

As shown in Figure 3 the majority of the researches were conducted from an academic-only perspective (38/47), some studies emerged from a mixed perspective (7/47) and industry-only studies are rare (2/47). From these results we can observe that the research topic is still addressed mostly from an academic perspective; more partnerships between industry and academia are necessary in order to enable beneficial knowledge exchanges and acquire a more comprehensive understanding of the problems and applicable solutions.

6.3 Rigor and Industrial Relevance

To gain further insights into the potential for industrial adoption of the ATDI identification approaches, we evaluated the *rigor* and *industrial relevance* of the studies. This process was carried out by applying the well-defined classification model introduced by Ivarsson et al. [14]. Accordingly, *Rigor* refers to the accuracy or exactness of the research method used, and is subdivided into three categories: *Context, Study design* and *Validity*. These categories assume values "0", "0.5", and "1" reflecting the quality of their description. *Industrial relevance*, instead, considers experimental *Subjects, Context, Scale*, and *Method*, which assume values "0" or "1".

6.3.1 Rigor. Figure 4 shows the distribution of the primary studies among the three rigor categories. We observe that the *context* considered in the studies is in most of the cases reported but described schematically (24/47). This indicates that potential impediments could be encountered when contexts different from the ones reported in the studies are considered. The *study design* is generally characterized by a medium or strong description (19/47 and

⁵http://www.hello2morrow.com/products/sonargraph

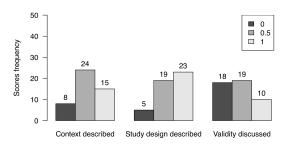


Figure 4: Rigor of primary studies

23/47, respectively), enabling the reader to clearly understand the variables considered, the treatments adopted, etc. Concerning *validity*, a relatively low number of studies discusses threats to validity (10/47). In most of the studies validity is only mentioned (19/47) or fully neglected (18/47). This suggests that more effort should be spent in documenting the validity of the researched approaches, necessary to increase their potential for industrial adoption.

6.3.2 Industrial relevance. As shown in Figure 5, most of the studies consider representative industrial *subjects* (33/47) and utilize evaluation *methods* that could be efficiently applied in an industrial setting (37/47). From the data we can observe that, the fact that ATD is a problem rooted in practice is not neglected by researchers. In fact, the studies present approaches that can be easily applied in practice as well as industrial case studies utilized for their evaluation. Naturally, the size of the systems considered is in the majority of the cases of industrial *scale*, too (35/47).

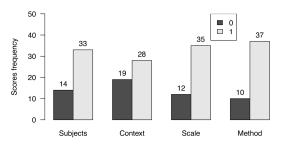


Figure 5: Industrial relevance of primary studies

On a less positive note, the *context* is not always representative of the intended usage of the researched approach, as evaluations are often preformed in an academic setting instead of an industrial one (19/47). This is reflected also in the high number of academic-only authors reported in Section 6.2.

6.3.3 Combined analysis of rigor and industrial relevance. By jointly considering the rigor and industrial relevance distributions of primary studies, we can sketch which future steps should be taken in order to increase the potential for industrial adoption of the research results in ATD identification. As illustrated in Figure 6, the practical roots of ATD research seem to deeply influence the *industrial relevance* of the primary studies, the vast majority of which has high cumulative scores for such attribute. A higher variability and lower scores can instead be noticed if *rigor* is considered. We can hence conclude that in future research more effort should be put into rigorously describing the *context* and the *threats to validity*, in order to increase rigor quality.

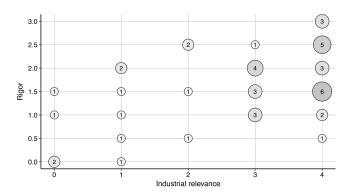


Figure 6: Rigor and relevance of primary studies

Main findings (RQ3). The lack of available tool support for the majority of the proposed ATD identification approaches hinders knowledge transfer and industrial adoption.

To date, most research is academic-only; to further the field more collaboration between academia and industry would accelerate knowledge transfer and tuning the research focus on the most-critical industrial problems.

Research rigor (in terms of reusable study designs) and industrial relevance (in terms of targeted industrial subjects and scale, and used methods) are potentially ready for industrial adoption. However, the limitations of the majority of the primary studies (in terms of context description and discussion of the validity threats) represent a potential risk to their successful industrial application.

7 THREATS TO VALIDITY

In this section we discuss the threats to validity of our research. In general, in order to ensure the high quality of the data extracted, a well-defined research protocol was established before carrying out the data collection. In addition, all research activities were designed and carried out by adhering to a set of well-accepted guidelines for systematic mapping studies [15, 23, 29]. By formalizing such guidelines we established the protocol that was strictly followed throughout the study, as documented in Section 3 and further detailed in the provided replication package. In addition, in order to lower potential sources of bias, crucial considerations that emerged during the research were discussed jointly by all the authors. Despite adhering to a systematic literature review approach, potential threats to validity are still unavoidable, as discussed in the reminder of this section along with how we mitigated them.

External validity. The most significant threat to external validity consists of the potentially low representativeness of the primary studies. In order to mitigate this threat, we adopted for the identification of potentially relevant studies the most encompassing digital library⁶ (*Google Scholar*) and search query. Another threat to external validity is the adoption of a specific set of query keywords. To mitigate this threat the results of the automated search query were further extended by executing a backward and forward snowballing process. In order to have control over the quality of the

⁶Selected after a preliminary execution of the search query on: Google Scholar, Scopus, IEEE Explore, ACM Digital Library, and Web of Science.

primary studies, we exclusively considered peer-reviewed papers, and hence excluded "grey literature", e.g. white papers, editorials, etc. We deem that this does not constitute an additional threat, as peer-review processes are a standard requirement of high quality publications. Finally, we utilized a set of well-defined inclusion and exclusion criteria, which rigorously guided our manual selection of the literature.

Internal validity. To mitigate potential threats to internal validity, we established *a priori* a rigorous research protocol that guided all the research activities. In addition, the classification framework utilized was defined iteratively by strictly adhering to the keywording process [23]. For the synthesis of the collected data, simple and well-established descriptive statistics were adopted. In addition, sanity tests on the extracted data were used by cross-analyzing different parameters of the established classification framework.

Construct validity. In order to ensure that the primary studies were suited to answer our research questions, we manually carried out the selection of primary studies according to a predefined set of well-documented inclusion and exclusion criteria. The results of such process were further expanded by conducting an additional iterative backward and forward snowballing process. In addition, as advised by Wholin et al. [29], a random sample of 10 studies were selected and analyzed independently by all 3 researchers in order to guarantee the alignment of the analyses.

Conclusion validity. Potential sources of bias resulting from the data extraction and analysis processes were mitigated by strictly adhering to an *a priori* defined protocol, explicitly conceived to gather the data required to answer our research questions. To further mitigate threats to conclusion validity, best practices from several well known guidelines for systematic literature reviews [15, 23, 29] were followed. These guidelines were strictly adhered to throughout the entirety of our research activities, and are thoroughly documented to ensure that our research approach is transparent and replicable.

8 CONCLUSIONS

This paper presents a systematic mapping study on ATD identification, the first and foremost building block of ATD management. Starting from 509 potentially relevant studies, we rigorously analyzed 47 primary studies via a classification framework dedicated to ATD identification. Our analysis provides a characterization for ATD identification techniques in terms of publication trends, their characteristics, and their potential for industrial adoption.

Our analysis also unveils a series of promising trajectories for future research on ATD, such as (i) the exploitation of the temporal dimension when identifying ATD, (ii) the related resolution of identified ATD, and (iii) a further industrial involvement when formulating, designing, and evaluating the ATD identification techniques.

In our future work, we are exploring various approaches to identify ATD in software-intensive systems. Among them, we are considering architecture compliance checking, e.g. in the context of Android applications [27].

REFERENCES

- 2018. Scopus | The largest database of peer-reviewed literature | Elsevier. (2018). https://www.elsevier.com/solutions/scopus (Accessed 22nd January 2018).
- [2] Nicolli S.R. Alves, Thiago S. Mendes, Manoel G. de MendonÃğa, Rodrigo O. SpÃŋnola, Forrest Shull, and Carolyn Seaman. 2016. Identification and management of technical debt: A systematic mapping study. *Information and Software Technology* 70 (Feb. 2016), 100–121.

- [3] Nicolli SR Alves, Thiago S Mendes, Manoel G de Mendonça, Rodrigo O Spínola, Forrest Shull, and Carolyn Seaman. 2016. Identification and management of technical debt: A systematic mapping study. *Information and Software Technology* 70 (2016), 100–121.
- [4] Areti Ampatzoglou, Apostolos Ampatzoglou, Alexander Chatzigeorgiou, and Paris Avgeriou. 2015. The financial aspect of managing technical debt: A systematic literature review. *Information and Software Technology* 64 (2015), 52–73.
- [5] Paris Avgeriou, Philippe Kruchten, Ipek Ozkaya, and Carolyn Seaman. 2016. Managing Technical Debt in Software Engineering (Dagstuhl Seminar 16162). In Dagstuhl Reports, Vol. 6. Schloss Dagstuhl-Leibniz-Zentrum fuer Informatik.
- [6] Paris Avgeriou, Philippe Kruchten, Ipek Ozkaya, and Carolyn Seaman. 2016. Managing Technical Debt in Software Engineering (Dagstuhl Seminar 16162). Dagstuhl Reports 6, 4 (2016), 110–138. https://doi.org/10.4230/DagRep.6.4.110
- [7] Carliss Young Baldwin and Kim B Clark. 2000. Design rules: The power of modularity. Vol. 1. MIT press.
- [8] Victor R. Basili, Gianluigi Caldiera, and H. Dieter Rombach. 1994. The Goal Question Metric Approach. In *Encyclopedia of Software Engineering*. Vol. 2. Wiley, 528–532.
- [9] Terese Besker, Antonio Martini, and Jan Bosch. 2016. A Systematic Literature Review and a Unified Model of ATD. IEEE, 189–197.
- [10] Terese Besker, Antonio Martini, and Jan Bosch. 2018. Managing architectural technical debt: A unified model and systematic literature review. *Journal of Systems and Software* 135 (2018), 1–16.
- [11] Ward Cunningham. 1993. The WyCash portfolio management system. OOPS Messenger 4, 2 (1993), 29–30.
- Martin Flower. 2009. TechnicalDebtQuadrant. (2009). https://martinfowler.com/ bliki/TechnicalDebtQuadrant.html (Accessed 22nd September 2017).
- [13] Trisha Greenhalgh and Richard Peacock. 2005. Effectiveness and efficiency of search methods in systematic reviews of complex evidence: audit of primary sources. BMJ 331, 7524 (2005), 1064–1065.
- [14] Martin Ivarsson and Tony Gorschek. 2011. A method for evaluating rigor and industrial relevance of technology evaluations. *Empirical Software Engineering* 16, 3 (2011), 365–395.
- [15] Barbara Kitchenham and Pearl Brereton. 2013. A systematic review of systematic review process research in software engineering. *Information and software* technology 55, 12 (2013), 2049–2075.
- [16] Barbara A Kitchenham and Stuart Charters. 2007. Guidelines for performing systematic literature reviews in software engineering. Technical Report. Keele University and University of Durham.
- [17] Jens Knodel, Mikael Lindvall, Dirk Muthig, and Matthias Naab. 2006. Static evaluation of software architectures. In Software Maintenance and Reengineering, 2006. CSMR 2006. Proceedings of the 10th European Conference on. IEEE, 10–pp.
- [18] Philippe Kruchten. 2008. What Colour Is Your Backlog? (2008).
- [19] Philippe Kruchten, Robert L. Nord, and Ipek Ozkaya. 2012. Technical debt: From metaphor to theory and practice. *Ieee software* 29, 6 (2012), 18–21.
- [20] Zengyang Li, Paris Avgeriou, and Peng Liang. 2015. A systematic mapping study on technical debt and its management. *Journal of Systems and Software* 101, 3 (2015), 193–220.
- [21] Zengyang Li, Peng Liang, and Paris Avgeriou. 2014. Chapter 9 Architectural Debt Management in Value-Oriented Architecting. In *Economics-Driven Software Architecture*, Ivan Mistrik, , Rami Bahsoon, , Rick Kazman, , and Yuanyuan Zhang (Eds.). Morgan Kaufmann, Boston, 183 – 204.
- [22] Kai Petersen, Robert Feldt, Shahid Mujtaba, and Michael Mattsson. 2008. Systematic Mapping Studies in Software Engineering. In Proceedings of the 12th International Conference on Evaluation and Assessment in Software Engineering (EASE'08). British Computer Society, 68–77.
- [23] Kai Petersen, Sairam Vakkalanka, and Ludwik Kuzniarz. 2015. Guidelines for conducting systematic mapping studies in software engineering: An update. *Information and Software Technology* 64 (2015), 1–18.
- [24] Aniket Potdar and Emad Shihab. 2014. An exploratory study on self-admitted technical debt. In Software Maintenance and Evolution (ICSME), 2014 IEEE International Conference on. IEEE, 91–100.
- [25] Bran Selic. 2009. Agile documentation, anyone? IEEE software 26, 6 (2009).
- [26] Edith Tom, Aybüke Aurum, and Richard Vidgen. 2013. An exploration of technical debt. Journal of Systems and Software 86, 6 (June 2013), 1498–1516.
- [27] Roberto Verdecchia. 2018. Identifying Architectural Technical Debt in Android Applications through Compliance Checking. In International Conference on Mobile Software Engineering and Systems.
- [28] Claes Wohlin. 2014. Guidelines for Snowballing in Systematic Literature Studies and a Replication in Software Engineering. In Proceedings of the 18th International Conference on Evaluation and Assessment in Software Engineering (EASE '14). ACM, New York, NY, USA, Article 38, 10 pages.
- [29] C. Wohlin, P. Runeson, M. Höst, M.C. Ohlsson, B. Regnell, and A. Wesslén. 2012. Experimentation in Software Engineering. Springer.
- [30] Lu Xiao, Yuanfang Cai, and Rick Kazman. 2014. Titan: A toolset that connects software architecture with quality analysis. In ACM SIGSOFT International Symposium on Foundations of Software Engineering. 763–766.